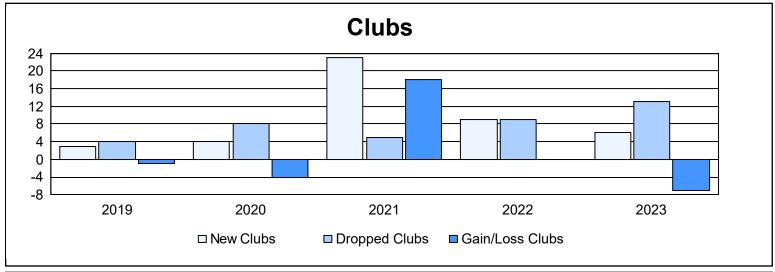
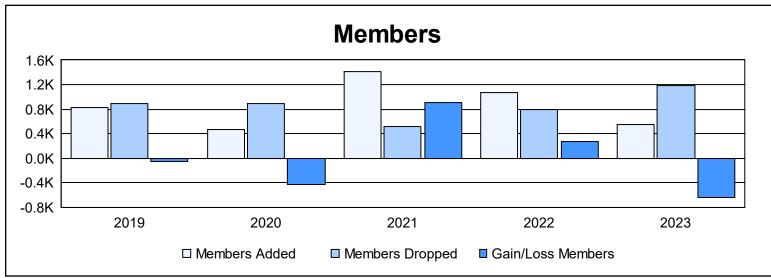
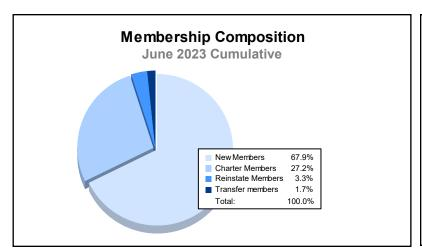
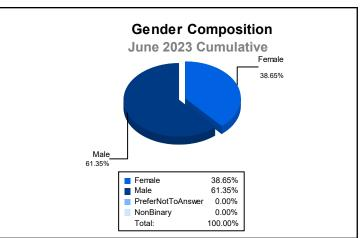
District 3234H1 As of June 2023 Cumulative

Year	New Clubs	Dropped Clubs	Gain/ Loss Clubs	New Members	Charter Members	Reinstate Members	Transfer Members	Total Member Added	Total Members Dropped	Gain/ Loss Members
2018-2019	3	4	-1	488	154	188	3	833	892	-59
2019-2020	4	8	-4	304	126	37	4	471	892	-421
2020-2021	23	5	18	829	550	25	10	1,414	515	899
2021-2022	9	9	0	731	264	58	11	1,064	795	269
2022-2023	6	13	-7	370	148	18	9	545	1,190	-645
Average	9	8	1	544	248	65	7	865	857	9









MBR0065 Page 2 of 2 5/10/2024 0:28:26PM